

ENGLISH

Worksheets
(Based on Learning Outcomes)

Class- 3



State Council of Educational Research and Training

Varun Marg, Defence Colony, New Delhi-110024



PREFACE

The National Policy on Education 2020 suggests for an increased focus on foundational literacy and numeracy with special focus on reading, writing, speaking, counting, arithmetic, and mathematical thinking throughout the preparatory and middle school education. It also suggests for a robust system of continuous, formative/adaptive assessment to track individualized learning and academic progress.

The academic loss due to Covid -19 pandemic has created a huge learning deficit and students are lagging behind in terms of learning outcomes. Learning Outcomes serve as benchmark for students' achievement in each class and subject. The Learning Outcomes for each class in Languages (Hindi, English and Urdu), Mathematics, Environmental Studies, Science and Social Science up to the elementary stage (Class 1 to 8) have been developed by NCERT and adapted by SCERT Delhi.

To bridge the learning gaps caused by the pandemic and to improve learning levels of students, SCERT Delhi has developed worksheets based on learning outcomes for class 3, 5 and 8. The worksheets for classes 3 and 5 have been developed for subjects: Mathematics, Environmental Studies and Languages (Hindi & English) and for class 8 Science, Mathematics, Social Science and Languages (Hindi & English). Each subject has 10 worksheets with 15 MCQs for each worksheet.

These worksheets are provided for practice purpose to improve the competencies of students. These are exemplar and teachers can frame similar worksheets/questions for practice. Guidelines for teachers are also there in each subject booklet to help teachers get better understanding of objectives and content of the worksheets.

It gives me immense pleasure to hand over these worksheets to teachers, our nation builders who are striving and working hard to impart quality education to students. We all as stakeholders need to work collectively to facilitate our students to attain higher order competencies including critical thinking, creativity, problem solving skills so that they are able to meet contemporary needs and can become responsible citizens who can further contribute for national development and be ready to tackle global challenges.

Dr. Nahar Singh

Joint Director, SCERT

Chief Advisor

Mr. Rajanish Kumar Singh, Director, SCERT Delhi

Academic Head & Advisor

Dr. Nahar Singh, Joint Director, SCERT Delhi

Project Co-Ordinator

Ms. Raman Arora, Assistant Professor, SCERT, Delhi

Dr. Bindu Saxena, Assistant Professor, SCERT, Delhi

Nodal Officer

Dr. Meena Sehrawat, Assistant Professor, DIET Ghumanhera

Workshop Coordinator

Ms. Shilpa Sud, Assistant Professor, DIET Moti Bagh

Development Team

Shilpa Sud, Assistant Professor, DIET Moti Bagh

Aditi Bhasin, TGT English, SKV Vijay Nagar

Amita Budhiraja, TGT English, RPVV, INA Colony

Priyanka Sherawat, TGT English, G(COED)SSS Bindapur

Priyanka Vohra, TGT English, SKV Samalka

Rashmi Grover, TGT English, RPVV INA Colony

Review Team

Dr. Varada M Nikalje, Professor, NCERT Delhi

Dr. Ritika Dabas, Senior Lecturer, SCERT Delhi

Dr. Meena Sehrawat, Assistant Professor, DIET Ghumanhera

Shilpa Sud, Assistant Professor, DIET Moti Bagh

Bhargavi, English Dept. Salwan Public, Rajender Nagar

Amita Budhiraja, TGT English, RPVV, INA Colony

Publication Officer

Dr. Mukesh Yadav

Publication Team

Sh. Navin Kumar

Ms. Radha

GUIDELINES FOR THE TEACHER

Dear teachers, language is an integral part of learning and plays a key role in classroom teaching and learning. Proficiency in the language is of paramount importance for the students. It also helps our learners to learn other subjects.

This handbook aims at helping students to improve their reading comprehension skills. As a teacher, we must provide the students with the situations in which they can use the language in different contexts. In order to learn the language well, learners need to use the language in meaningful contexts. For that, ample reading comprehension practice is very much required for further language learning.

This handbook consists of 10 worksheets. Each worksheet has 15 items that consists of passages and Decoding items. The Primary domain of the worksheets is Reading Comprehension and Decoding. Decoding is the ability to know and understand the letter- sound relationship, which also includes knowledge of letter patterns to correctly pronounce written words. Reading Comprehension domain is further divided into four sub domains: Narration, Exposition, Augmentation and Lists/Forms/graphs/timetable/diagram etc. The word limit for each passage is **50-60 words**. Each passage caters to different strands namely:

Retrieving information /Locating information:

At the surface level where the details can be seen on the passage.

Interpreting information:

Interpreting and reflecting on the content and form of text in relation to their own knowledge of the world, where readers need to think and search, use their prior knowledge and text clues.

Evaluative:

Evaluating and arguing their own point of view, going beyond the text. Readers consider what they think in relation to the text.

Out of the five questions of each passage, two are on retrieving information, two are on interpreting information and one is for evaluating.

The following guidelines would help the teacher to make optimum use of this handbook:

- 1. The teacher may provide handholding to the students in the beginning and then slowly and gradually try to make students independent readers.
- 2. Initially the teacher may **promote pair reading** for better comprehension and reading with confidence and later on provide opportunities to students to do the passages independently.
- 3. Peer assessment can also be done.
- 4. We as teachers are aware that the students are at different levels of language competency from beginner level to age appropriate level, so these worksheets will also help to achieve some Learning Outcomes of Class 3.
- 5. Each child may be given freedom to do the passages at his own pace. Remember each child is unique.
- 6. In addition to this material, more reading material in the form of big picture story books may be used to supplement language learning. Other materials like advertisement, pamphlets, posters can also be used to enhance language learning.

Let's use this material optimally to support each student acquire proficiency in the target language.



ENGLISH

CLASS: 3

PASSAGE-1

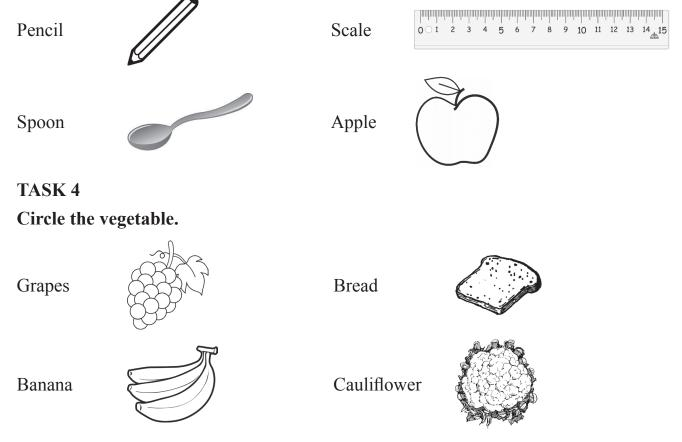
Read the given passages and answer the questions that follows.

Rahul is an eight years old child. He lives in Delhi. His hobby is painting. He spends a lot of his free time drawing and colouring. He started painting when he was five years old. Rahul's drawing teacher gave him water colours and paint brushes. He paints every day after school. His first painting was of his friend.

after s	school	. His first painti	ng wa	as of his friend	•					
1.	Rahı	ıl is a boy from	l	_•						
	A.	Chennai	B.	Delhi	C.	Mumbai	D.	Kanpur		
2.	Rahı	ıl's drawing tea	acher	gave him	•					
	A.	pencils			B.	sketch pens				
	C.	crayons			D.	water colours				
3.	. Rahul has been painting for years.									
	A.	five	B.	three	C.	two	D.	one		
4. A hobby makes one feel										
	A.	tired	B.	fresh	C.	bored	D.	sleepy		
5.	A ho	bby is an activi	ty wł	nich we	•					
	A.	can do in scho	ol tim	ne	B.	do in free time.				
	C.	do to win.			D.	practice in morning				
				B. 66. 6						
				PASSAG	EE-2					
insect	s, frui		een cl	hillies. It can c	opy th	ers. It has a red the human voice.				
1.	The	name of the par	rrot i	s						
~~~	A.	Anju	В. ~~~	Tommy	C.	Raju ~~~~~	D.	Mithu		

The (	colour of its be	ak is	•				
A.	red	B.	black	C.	green	D.	yellow
Parr	ots can copy hi	uman	voice. They c	an	•		
A.	jump	B.	talk	C.	fall	D.	write
How	does the parro	t feel	inside the cag	ge?			
A.	Sad	В.	Happy	C.	Free	D.	Excited
Pets	need a lot of _		•				
A.	care	В.	help	C.	food	D.	friends
K 1							
h the	following name	es wit	th pictures:				
A.	Mobile phone						
В.	Radio						
C.	TV						
D.	Iron						
K 2							
e the v	words that hav	e the	sound of 't' in	it.			
		each	word twice and	d give	time to students	s to a	ttempt it in the
A.	Flower	В.	Car	C.	Winter	D.	Apple
	A. Parro A. How A. Pets A. K 1 h the  C. D.	A. red  Parrots can copy hat A. jump  How does the parrot A. Sad  Pets need a lot ofA. care  K 1  The the following name  B. Radio  C. TV  D. Iron  K 2  e the words that have teacher will read out while)	Parrots can copy human A. jump B. How does the parrot feel A. Sad B. Pets need a lot of A. care B. K 1 h the following names with A. Mobile phone  B. Radio  C. TV  D. Iron  C2 e the words that have the teacher will read out each while)	A. red B. black  Parrots can copy human voice. They compared to talk  How does the parrot feel inside the case and a lot of  A. Sad B. Happy  Pets need a lot of  A. care B. help  K 1  h the following names with pictures:  A. Mobile phone  B. Radio  C. TV  D. Iron  K 2  e the words that have the sound of 't' inteacher will read out each word twice and while)	A. red B. black C.  Parrots can copy human voice. They can A. jump B. talk C.  How does the parrot feel inside the cage? A. Sad B. Happy C.  Pets need a lot of A. care B. help C.  K 1  h the following names with pictures:  A. Mobile phone  B. Radio  C. TV  D. Iron  C 2  e the words that have the sound of 't' in it. teacher will read out each word twice and give while)	A. red B. black C. green  Parrots can copy human voice. They can A. jump B. talk C. fall  How does the parrot feel inside the cage? A. Sad B. Happy C. Free  Pets need a lot of A. care B. help C. food  K 1  th the following names with pictures:  A. Mobile phone  B. Radio  C. TV  D. Iron  K 2  the the words that have the sound of 't' in it. teacher will read out each word twice and give time to students while)	A. red B. black C. green D.  Parrots can copy human voice. They can  A. jump B. talk C. fall D.  How does the parrot feel inside the cage?  A. Sad B. Happy C. Free D.  Pets need a lot of  A. care B. help C. food D.  K 1  In the following names with pictures:  A. Mobile phone  B. Radio  C. TV  D. Iron  C2  They can  C3  C4  They can  C5  They can  C6  They can  C7  They can  C8  They can  C9  They can  They can

TASK 3
Circle the fruit.



TASK 5

The teacher will show the pictures and speak out the name of any one item. Students have to select the correct item.



## **ENGLISH**

CLASS: 3

#### **PASSAGE-1**

#### Read the given passages and answer the questions that follows.

Birds live in nests. They have wings, feathers, beaks and claws. Birds eat fruits, grains, worms and insects. The smallest bird is the humming bird and the biggest bird is the ostrich. Some birds are very colourful. The duck, the stork and the swan are water birds. The cuckoo and the nightingale are singing birds.

1.	Wh	Which is the largest bird?											
	A.	Humming b	ird		B.	Duck							
	C.	Ostrich			D.	Peacock							
2.	Water birds live in/on												
	A.	sky			B.	water							
	C.	land			D.	roof							
3.	Wh	Which bird sings?											
	A.	Nightingale			B.	Duck							
	C.	Parrot			D.	Crow							
4.	The birds eat with the help of												
	A.	claws	B.	beak	C.	tail	D.	feathers					
5.	Wh	ich is our nati	onal b	ird?									
	A.	Peacock	B.	Cuckoo	C.	Pigeon	D.	Swan					


#### **PASSAGE-2**

Deepa is Ankur's sister. One day their mother got gifts for them. She brought one blue pencil and one red pencil. Both Deepa and Ankur wanted the blue pencil. So, they both started fighting. Mother told Ankur, "Let your sister have the blue pencil please" Ankur said, "Ok mother", and he gave the blue pencil to Deepa. They were both happy.

1.	Dee	Deepa and Ankur wanted				cils.				
	A.	red	B.	blue	C.	pink	D.	black		
2.	Mot	Mother brought for De			eepa an	epa and Ankur.				
	A.	dresses	B.	games	C.	books	D.	pencils		
3.	Mot	ther wanted A	ankur t	0	·					
	A.	give blue po	encil to	Deepa	B.	give red pe	ncil to D	Deepa		
	C.	love Deepa	very m	uch	D.	fight with I	Deepa			
4.	Ank	Ankur gave the blue pencil to Deepa				se he	h	is sister.		
	A.	hates	B.	loves	C.	teaches	D.	fights		
5.	Ank	Ankur was a			br	other.				
	A.	smart	B.	big	C.	caring	D.	naughty		

#### TASK 1


Teacher will show the pictures and speak out the name of any one item . Students will identify and tick the correct picture.




Key: Dog

#### TASK 2

Circle the thing which you use on a rainy day.



TASK 3
Match the pictures with the words:



#### TASK 4

#### Circle the 'p' sound in the words given below

Taste Cat Aunt Parrot

## TASK 5 Encircle the correct name of the picture-



## **ENGLISH**

CLASS: 3

#### **PASSAGE-1**

#### Read the given passages and answer the questions that follows.

Rahim has a pink bicycle. The bicycle has a black seat and a blue handle. The handle has a belt and two brakes. Rahim presses the brakes with both hands. Rahim goes to school by his bicycle. Rahim likes to give ride to his friends on his bicycle. When not in use, he locks it with a chain.

1. The colour of the han				e is				
	A.	pink	B.	blue	C.	brown	D.	black
2.	When Rahim is not using the bicycle, heit.							
	A.	rides	B.	locks	C.	washes	D.	paints
3.	3. When Rahim gives ride to his friends, he feels							
	A.	sad	B.	angry	C.	thirsty	D.	happy
4.	Rah	im locks his bi	cycle	to				
	A.	keep it safe	B.	ride safely	C.	apply brakes	D.	keep it clean
5.	A bi	A bicycle haswheels.						
	A.	three	B.	four	C.	six	D.	two

#### **PASSAGE-2**

#### Look at the table below and answer the questions:

Flavour of Ice cream	Number of children who like it
Strawberry	
Vanilla	
Mango	
Chocolate	
Pineapple	

A.	three	B.	four	C.	five	D.	six	
	and		ice-creams a	re lik	ed by equal nu	ımber	of children	
A.	Vanilla and S	trawb	erry	B.	Mango and C	Chocol	ate	
C.	Mango and P	ineap	ple	D.	Vanilla and Pineapple			
Wh	en an ice-crean	n is k	ept outside it _		•			
A.	melts	B.	freezes	C.	swims	D.	floats	
Wh	ich ice-cream i	s eate	n more than n	nango	but less than	vanill	a ?	
A.	Strawberry	B.	Pineapple	C.	Chocolate	D.	Vanilla	
	io	e-cre	am is eaten by	most	of children.			
A.	Vanilla	B.	Strawberry	C.	Mango	D.	Chocolate	
1 fv tl	he first sound o	of the	nicture		-			
iy ti	ic iii st soulid o	or the	preture					
		up		3				

TASK 2
Teacher will speak the word. Students will identify the correct object.



**Key:** Socks

TASK 3

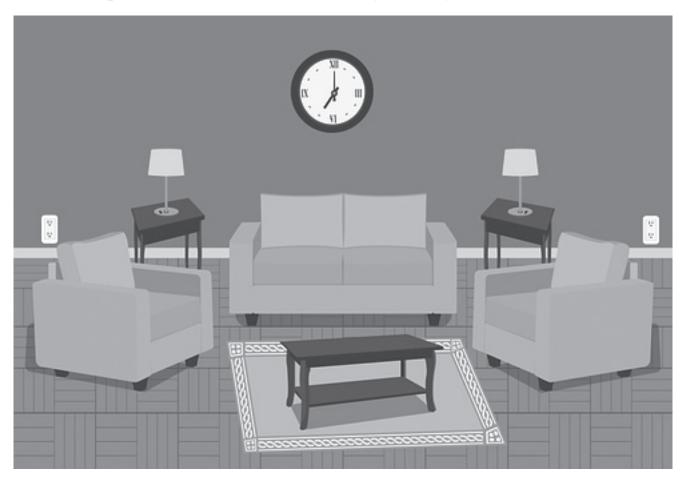
Draw a line to match each picture with the first letter of its name.

Objects	Letter
	S
	b
	g
	p

TASK 4
Circle the word with sound '-n'.

TAPE	REST	FAST	PENCIL

TASK 5
Look at the picture. Circle the name of the object that you can see in it.



Lamp, Bed, Plants, Chair, Shoes

## **ENGLISH**

CLASS: 3

#### **PASSAGE-1**

#### Read the given passage and answer the questions that follows.

It is a windy day. Children decide to fly a kite. The sky is full of kites of different shapes, sizes and colours. Their pink kite has a long string. They throw their pink kite towards the sky. It rises with the wind. It flies higher and higher as children let out the string. A yellow kite comes near it. The pink kite is torn. It gets stuck in a tree.

1.	How was the weather?									
	A.	Sunny	B.	Cloudy						
	C.	Rainy	D.	Windy						
2.	A ki	ite needs a string to		·						
	A.	look beautiful	B.	fly high						
	C.	get stuck	D.	be torn						
3.	In the end, the pink kite is									
	A.	flying in the sky.								
	B.	lying on the ground.								
	C.	stuck in a tree.								
	D.	put in a basket.								
4.	The pink kite was torn by									
	A.	an aeroplane	B.	a rocket						
	C.	raindrops	D.	yellow kite						
5.	Wha	at helps a kite fly?								
	A.	Trees	B.	Wind						
	C.	Sunlight	D.	Birds						

## **PASSAGE-2**

Rea	d the p	ooster below a	nd ans	wer the quest	tions:		4		
1.	This	s poster is abo	ut	·		S X	Y		
	A.	making tree	S			7/2	MY	JUN	
	B.	saving trees						1//	
	C.	cutting trees	\$			1			
	D.	drawing tree	es			my	6	5 3	3
2.	The	children are		the tree.			3	9	
	A.	protecting				The state of the s	-1'S ST	1	
	B.	kicking				U			
	C.	playing with	ı						
	D.	cutting							
3.	We	need to save t	rees as	they	us in	mound	vin who	windzig	
	man	ıy ways.				HU	GA	TREE	
	A.	tease				2	/ITH	WE	
	B.	help						3.5	
	C.	trouble							
	D.	laugh at							
4.	The	tree is feeling	S	as it is fe	afe.				
	A.	happy	B.	sad	C.	thirsty	D.	hungry	
5.	Som	e plants grow	big ar	nd become		<b>•</b>			
	A.	seeds	В.	vegetable	C.	trees	D.	fruits	
TAS	K 1								
Circ	le the	correct word	, accor	ding to the p	icture.				
FIR	E					ICE	D		
							=	1	
WII	RE	1		•		RICE			
							i Madini		
CA	Р	C	TA			CAN			
TAI	)		)			PAN			

#### TASK 2

#### **Encircle the correct word-**



bis

bus

bos

#### TASK 3

#### Fill in the blanks:

A. It is a ______.



B. I have a big _____.



Kite

C. She likes to read _____



#### TASK 4

#### Match the pictures with their names:

# A. Pictures Names Bat



#### TASK 5

B.

## Match the name with their pictures:

A. Pen

B. Leg

C. Orange

## **ENGLISH**

CLASS: 3

#### **PASSAGE-1**

#### Read the given passages and answer the questions that follows.

My family has four people. I live in Delhi with my father, mother and my younger sister. I am eight years old. My sister is younger than me by two years. We travel to school together by school bus. We play together. I have a pet dog. My father is a teacher. My mother is a home-maker. She remains busy throughout the day.

1.	The	two kids travel	to so	•						
	A.	car	B.	bus	C.	scooter	D.	cycle		
2.	The	family has a pe	et	•						
	A.	bird	B.	animal	C.	human	D.	thing		
3.	Whe	ere does the fat	her w	ork?						
	A.	Clinic	B.	Hospital	C.	Hotel	D.	School		
4.	Who	is the younges	t fan							
	A.	Mother	B.	Father	C.	Writer	D.	Sister		
5.	What does the mother do all day?									
	A.	Takes care of	home		B.	Goes to schoo	1			
	C.	Sings songs			D.	Plays with chi	ldren			

#### **PASSAGE-2**

Children love to draw and colour a rainbow. A rainbow is a wonderful combination of colours. We can see the rainbow in the sun after a rainy day. The seven colours of the rainbow are: Violet, Indigo, Blue, Green, Yellow, Orange and Red. A rainbow is circular in shape. Generally it is seen in a semicircle (half circle).

1.	. How many colours does a rainbow have?								
	A.	Five	В.	Seven	C.	Nine	D.	Eleven	

- 2. The full shape of a rainbow is a _____.
  - A. Square
- B. Rectangle
- C. Triangle
- D. Circle

- 3. A rainbow is known for its
  - A. colours
- B. size
- C. shape
- D. day

- 4. A semicircle is a
  - A. small dot
- B. full circle
- C. long line
- D. half circle
- 5. How do children feel when they see a rainbow?
  - A. Angry
- B. Sad
- C. Excited
- D. Bored

#### TASK 1

Teacher will show the pictures and speak out the name of any one item. Students have to circle the correct item.







**Key:** Butterfly

#### TASK 2

Look at the pictures and circle the picture that starts with the sound "f".









#### TASK 3

Identify the first letter of the picture:







B, D, K, L



P, M, S, N

#### TASK 4

## Circle the correct picture:

A. Ant







B. Book







C. Cat







## TASK 5

#### Match the pictures with their names:

A.



Parrot

В.



Clip

C.



Mat

## **ENGLISH**

CLASS: 3

#### **PASSAGE-1**

#### Read the given passages and answer the questions that follows.

An elephant is a large animal. It has four thick legs. It has two ears which are like big fans. It has got a thick grey skin. Its nose is called trunk. Its tail is very short. It eats leaves of trees and plants. It has two long teeth called tusks. An elephant walks slowly.

- 1. What is the size of an adult elephant?
  - A. Small
- B. Large
- C. Tall
- D. Long


- 2. _____ are elephant's teeth.
  - A. Tusks
- B. Trunk
- C. Tail
- D. Trees
- 3. Which part of an elephant's body looks like four pillars?
  - A. Tail
- B. Trunk
- C. Ears
- D. Legs

- 4. An elephant has _____ skin.
  - A. soft
- B. hard
- C. thin
- D. no

- 5. Where do elephants live?
  - A. Nests
- B. Houses
- C. Forests
- D. Schools

#### PASSAGE 2

Look at the poster and answer the questions.



1.	The	poster is abo	ut	•				
	A.	Brushing te	eth		B.	Taking a bat	h	
	C.	Washing ha	nds		D.	Combing ha	ir	
2.	We	need water ar	nd	to wash	our ha	nds.		
	A.	cream	B.	soap	C.	shampoo	D.	toothpaste
3.	Scri	ubbing our ha	ınds wi	th soap make	es our	hands		
	A.	weak	В.	clean	C.	strong	D.	dry
4.	We	must wash ha	nds be	fore	_•			
	A.	sleeping	В.	walking	C.	eating	D.	writing
5.	To r	emove soap f	rom ha	nds we use _	•			
	A.	milk	B.	oil	C.	juice	D.	water
				PASSA	GE-3			
for it	in th			•	ioigoi	ten where she	iau ici	t It. SHE HOOKEE
1.		ped sheet. She			-	he remembere	d that	she had kept it
1.	Swa	ped sheet. She	ran to t	the bed and fo	und it.	he remembere	d that	she had kept in
1.	Swa A.	oed sheet. She ati was looking	ran to t	the bed and fo	ound it.	he remembere house		she had kept in bag
2.	A.	oed sheet. She ati was looking book	ran to t g for he B.	the bed and for er bedsheet	ound it.  C.	house		
	A.	oed sheet. She ati was looking	ran to to g for he B.	the bed and for er bedsheet	ound it.  C.	house	D.	
	A. Swa A.	bed sheet. She  ati was looking  book  ati was sad bed  read	ran to to g for he B.  cause s B.	the bed and for the bedsheet  he lost	c.	house _the book. searched	D.	bag
2.	A. Swa A.	bed sheet. She  ati was looking  book  ati was sad bed  read	ran to to g for he B.  cause s B.	the bed and for the bedsheet  he lost  ny books is c	c.	house _the book.	D.	bag
2.	A. Swa A. The	boed sheet. She  ati was looking book  ati was sad become ad read  place which	ran to to g for he B. cause s B. has ma	the bed and for the bedsheet  he lost  ny books is conspital	C.  Called a  C.	house _the book. searched bed	D.	bag loved _•
2.	A. Swa A. The	bed sheet. She  ati was looking book  ati was sad bed read  place which begoeing	ran to to g for he B. cause s B. has ma B.	the bed and for the bedsheet  he lost  ny books is conspitated  nuse she	C.  Called a  C.	house _the book. searched bed	D. D.	bag loved• library
2.	A. Swa A. The A. Swa	bed sheet. She  ati was looking book  ati was sad become ad read  place which book  park  ati lost her book	ran to to g for he B.  cause s B.  has ma B.  ok beca	the bed and for the bedsheet  he lost  ny books is conspitate  tuse she ept it	C.  Called a  C.	house _the book. searched bed	D. D. D.	bag loved library
2.	A. Swa A. The A. Swa A. C.	bed sheet. She  ati was looking book  ati was sad become ad  read  place which book  park  ati lost her book  forgot where	g for he B. cause s B. has ma B. ok beca	the bed and for the bedsheet  he lost  ny books is conspitated the lose the	C.  C.  alled a  C.  B.	house _the book. searched bed kept it in pro	D. D. D.	bag loved library

## **ENGLISH**

CLASS: 3

#### **PASSAGE-1**

#### Read the given passages and answer the questions that follows.

A Pigeon got stuck in the bushes. Sonu saved it and brought it home. He took care of the bird. The bird was active and happy. Soon the bird was ready to fly. Sonu wanted to keep the bird forever. His mother told him to let the bird go. Birds feel good to fly. We should not put them in the cage.

1.	Sonu	saved a		
	A.	crow	B.	bush
	C.	pigeon	D.	sparrow
2.	The b	oird was stuck in the		
	A.	well	B.	cage
	C.	house	D.	bushes
3.	Sonu	helped the bird to	_•	
	A.	go away	B.	get well
	C.	eat food	D.	sleep well
4.	Birds	love to		
	A.	fly in the sky		
	B.	live in a house		
	C.	walk in a room		
	D.	be in a cage		
5.	This ]	passage shows that Sonu is a	boy.	
	A.	selfish	B.	caring
	C.	angry	D.	stupid

#### **PASSAGE-2**

Look at the card and answer the questions.

## GET READY FOR A PARTY!

Hello everyone, I am Shikha and my
Birthday is on 2nd June
You all are invited for my birthday party....
at C-3/11 Janakpuri, Delhi
Get ready for MUSIC, DANCE,
GAMES and FUN

From 5pm to 7pm

1.	Thi	s is a card for		
	A.	Diwali	B.	Holi
	C.	Birthday	D.	New Year
2.	Shil	kha's birthday is on		
	A.	3 rd June	B.	11 th June
	C.	2 nd June	D.	7 th June
3.	Shil	kha lives in		
	A.	Mumbai	B.	Delhi
	C.	Agra	D.	Patna
4.	The	party lasted for	hours	
	A.	one	B.	two
	C.	three	D.	four
5.	On	our birthday we are		
	A.	happy	B.	angry
	C.	sad	D.	lazy

#### **PASSAGE-3**

This is a scene of the road. The traffic light has turned red. Vehicles are waiting behind the 'Stop line'. The people are using 'Zebra crossing' to cross the road.



1.		use	zebra (	crossing to	cross the	road.		
	A.	Animals	В.	Birds	C.	People	D.	Clothes
2.	The	vehicles are	waiting	behind the	<u> </u>	line.		
	A.	red	В.	zebra	C.	road	D.	stop
3.	The	col	oured t	raffic light	tells the	vehicles to	stop.	
	A.	green	В.	orange	C.	yellow	D.	red
4.		ve	hicles s	hould follo	w the tra	ffic rules.		
	A.	Some	B.	Few	C.	All	D.	Trucks
5.	Zeb	ra crossing a	nd traf	fic lights are	e there to		us.	
	А	harm	R	protect	C	teach	D	follow

## **ENGLISH**

CLASS: 3

#### **PASSAGE-1**

#### Read the given passages and answer the questions that follows.

A coconut tree is very tall. Coconut grows in places having water. In summers coconut water is a healthy drink. The white part inside the coconut tastes sweet. The hard part of the coconut is used to make craft items. We get many things from a coconut. Many people use coconut oil for cooking. It is also good for hair.

1.	Coc	onut trees are	tound	near	_•			
	A.	seaside	B.	mountains	C.	houses	D.	deserts
2.	The	coconut fruit	grows	on				
	A.	shrubs	B.	bushes	C.	trees	D.	grass
3.	Coc	onut shell is _	•					
	A.	soft	B.	juicy	C.	hard	D.	light
4.	Coc	onut oil is use	d for _	•				
	A.	drinking	В.	washing	C.	bathing	D.	cooking
5.	Coc	onut is a		•				
	A.	vegetable	B.	junk food	C.	fruit	D.	sweet dish



## **PUPPET SHOW**

For children between 8 to 10 years
On Friday 26th March 2021

Time: 5pm - 7pm Place: Central Park

Ticket Price: Rs 20/-

## Watch the Puppets Tell the Stories

1.	The	poster is abou	t a	show.				
	A.	Magic	B.	Puppet	C.	Cartoon	D.	Dance
2.	The	show is for ch	ildren	between		years.		
	A.	7 to 9	B.	5 to 7	C.	6 to 8	D.	8 to 10
3.	The	puppet show i	s for _	hours.				
	A.	six	B.	two	C.	four	D.	five
4.	We v	watch		in a p	uppet	show.		
	A.	pictures	B.	shadows	C.	news	D.	stories
5.	To w	atch the show	, you	need to buy a			·	
	A.	ticket	B.	token	C.	card	D.	coupon

## **PASSAGE-3**

## Look at the picture and answer the questions.

				00000	3			
		Train Ticke	t _		7	Нарру Јо	urney	
						Ticket number:	347658711	<b>4</b>
	Pla	ace: Ranchi to Del	hi			Platform num	ber: 2	-
	Rs	: 50/- Fifty only						
		l <b>ult:</b> 1, Child : 1				Time: 3::	30 nm	
	Da	te: 12/4/2021						
l <b>.</b>	This	is a	tic	eket.				
	A.	train	B.	Z00	C.	movie	D.	bus
2.	3476	58711 is the _		_ number.				
	A.	platform	B.	ticket	C.	bus	D.	roll
3.	The	train is going	to		•			
	A.	Goa	B.	Agra	C.	Delhi	D.	Jammu
1.	Trai	n is a			_ transpo	ort.		
	A.	air	B.	land	C.	water	D.	slow
5.	This	ticket is for _		people	<b>e.</b>			
	A.	two	В.	three	C.	four	D.	five

## **ENGLISH**

CLASS: 3

#### **PASSAGE-1**


Primary classes planted plants in their school garden. The students were in small groups. They helped each other. The school garden is full of plants now.

Classes	Number of plants
Ist	
IInd	$\nabla \nabla $
IIIrd	Ten plants
IVth	Ten plants
Vth	= Eight plants

Class _____ planted ten plants. 1. IIIrd and Ist A. В. IInd and IVth IIIrd and IVth C. IVth and Vth D. Class V planted _____ plants. 2. eight В. C. D. eleven A. ten nine Students were to work in groups. 3. D. dancing A. angry B. happy C. confused The students did____ work by planting sapling. 4. A. В. waste C. new D. good party To save environment we should _____ trees. 5. plant less B. burn many C. D. cut all the A. grow more

#### **PASSAGE-2**

#### Read the poster below:



1. Planting trees B. Saving water A. Washing cars Taking bath C. D. We should _____ taps while brushing. 2. turn off B. turn on C. turn to turn towards We _____water if we don't wash full loads of clothes. 3. drink C. dirty save waste D. Life would be very without water. 4. A. funny В. C. enjoyable D. difficult easy

- 5. To save water we must
  - A. boil it well

B. drink it quickly

C. always misuse it

D. use it carefully

#### TASK 1

The teacher will show the pictures and speak out the name of any one item. Students will circle the correct item.









Key: Cap

#### TASK 2

Look at the pictures and circle the picture that starts with sound 'f'.









#### TASK 3

Circle the word that begins with 'n' sound in the given below words:

CAT

NEW

**RAIN** 

SIT

#### TASK 4

Teacher will show the pictures and speak out the name of any one item. Students have to select the correct item.







Apple



Grapes



Banana

**Key** : *Grapes* 

#### TASK 5

Fill in the blanks from the words given in the box:

top, hat, four, pot, rat, more

I play with a _____. A.



Hira likes a black _____. B.



She has _____ pencils. C.



## **ENGLISH**

CLASS: 3

#### **PASSAGE-1**

#### Read the given passage and answer the questions that follows.

Tiger is the national animal of India. It has a tail and four legs. It has sharp teeth. It belongs to the cat family. It can be seen in forests and zoos. It likes to eat meat. It hunts deer, giraffes and other small animals. Many people kill it for its skin, teeth and bones. We should save tigers.

1.	Tigo	er is the natio	nal	of India.				
	A.	bird	В.	animal	C.	insect	D.	man
2.	Tigo	ers belong to	the	family.				
	A.	cat	В.	cheetah	C.	lion	D.	dog
3.	It u	ses its sharp t	eeth fo	r				
	A.	sleeping	B.	running	C.	hunting	D.	shouting
4.	Tigo	er is a	anin	nal.				
	A.	friendly	B.	kind	C.	domestic	D.	wild
5.	Tigo	er is hunted fo	or its	•				
	A.	skin and tee	eth		B.	meat and skin		
	C.	tail and bon	es		D.	legs and eyes		

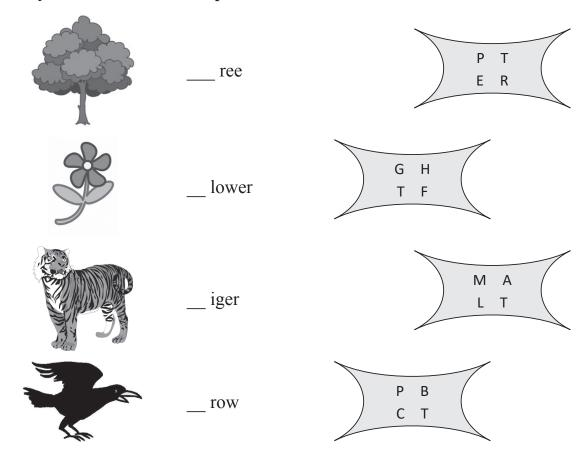
#### **PASSAGE-2**

One morning, our class teacher Raju sir took us to the Delhi zoo. We bought tickets for rupees ten each and entered the zoo. The zoo had a lot of birds and animals and many zookeepers. The zookeepers were feeding the animals gently. There was an animal doctor to take care of them when they were sick. All employees of the zoo take good care of the animals

1.	Who	Where did the students go together?										
	A.	Hospital	В.	Zoo	C.	Park	D.	School				

2.	They	reached the zo	o in 1	the				
	A.	morning	B.	evening	C.	afternoon	D.	night
3.	We g	o to the zoo to	see _	•				
	A.	toys and cars			B.	animals and bi	rds	
	C.	teachers and st	tudent	CS .	D.	parents and far	nily	
4.	The z	zookeeper take	s care	of the anima	als	•		
	A.	angrily	B.	honestly	C.	quietly	D.	lovingly
<b>5.</b>	In a z	zoo, the birds a	nd ar	nimals are		•		
	A.	totally neglect	ed		B.	hurt badly		
	C.	sold to other			D.	taken care of		
TASI	<b>X</b> 1							
Look	at the	pictures and o	circle	the picture t	hat sta	rts with the sou	ınd "	p"
							TI	1
TASI	<b>X 2</b>							
Matc	h the _l	pictures with t	he wo	rds.				
Pictu	ıres			Words	S			
(O)				Tortois	e			
E				Crocodi	le			
				Fish				
				Frog				


TASK 3
Identify the first letter of the picture:



TASK 4
Circle the "t" sound in the given below words:

SAME SWEET DRINK WALL

TASK 5
Encircle the correct word:



(Fin, Fan, Fun)

## **ENGLISH**

CLASS: 3

## ANSWER KEY

Passage No.	1	2	3	4	5			
Worksheet-1								
PASSAGE 1	В	D	В	В	В			
PASSAGE 2	D	A	В	A	A			
Worksheet-2								
PASSAGE 1	С	В	A	В	A			
PASSAGE 2	В	D	A	В	С			
Worksheet-3								
PASSAGE 1	В	В	D	A	D			
PASSAGE 2	D	D	A	С	В			
Worksheet-4								
PASSAGE 1	D	В	С	D	В			
PASSAGE 2	В	A	В	A	С			
Worksheet-5								
PASSAGE 1	В	В	D	D	A			
PASSAGE 2	В	D	A	D	С			
Worksheet-6								
PASSAGE 1	В	A	D	В	С			
PASSAGE 2	С	В	В	С	D			
PASSAGE 3	A	В	D	A	С			

Worksheet-7								
PASSAGE 1	С	D	В	A	В			
PASSAGE 2	С	С	В	В	A			
PASSAGE 3	С	D	D	С	В			
Worksheet-8								
PASSAGE 1	A	С	С	D	С			
PASSAGE 2	В	D	В	D	A			
PASSAGE 3	A	В	С	В	A			
Worksheet-9								
PASSAGE 1	D	A	В	D	C			
PASSAGE 2	В	A	A	D	D			
Worksheet-10								
PASSAGE 1	В	A	С	D	A			
PASSAGE 2	В	D	В	D	D			